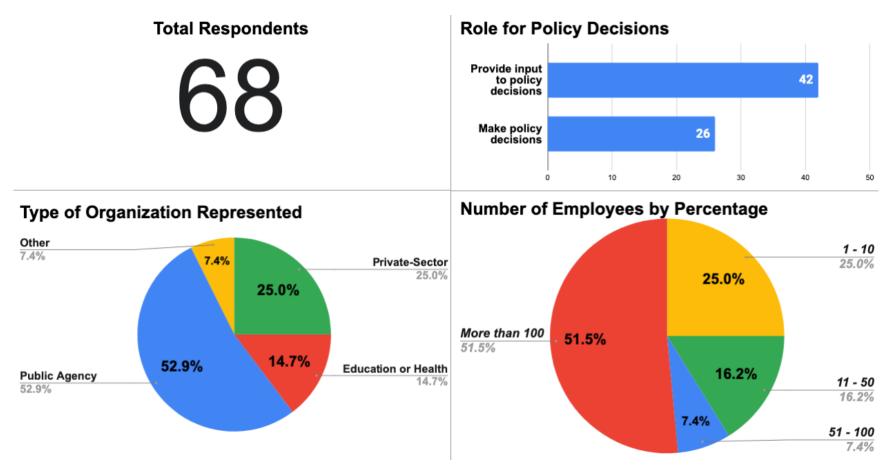
Caltrans Sustainable Communities Grant to Southern California Association of Governments Stakeholder Survey Results



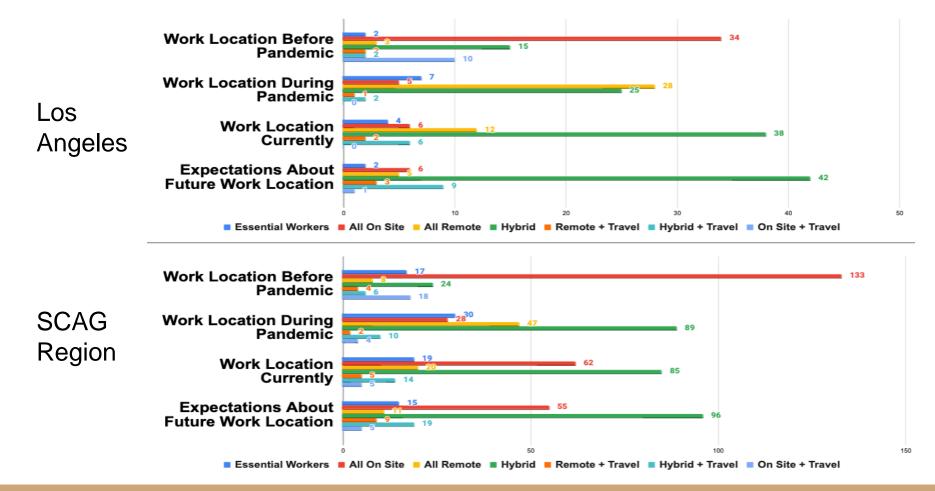
SCAG Region - Overview of Stakeholders



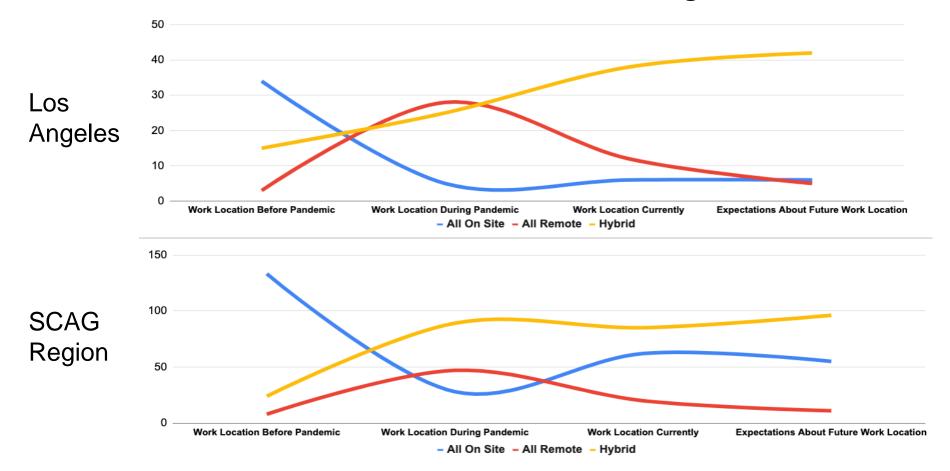
Los Angeles - Overview of Stakeholders



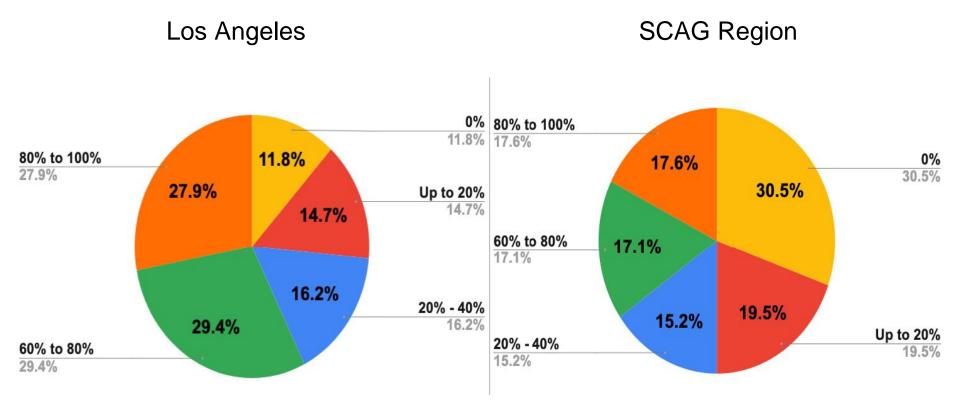
Work Location Preferences in Time Relative to Pandemic



Work Location Preferences Over Time - Pre-During-Post Pandemic



Percentage of Employees that Work Remotely at the Present Time



Optimal Mix of Telecommuting Days for Employers Allowing for "Hybrid" Working Arrangement

Los Angeles

SCAG Region

44.29%

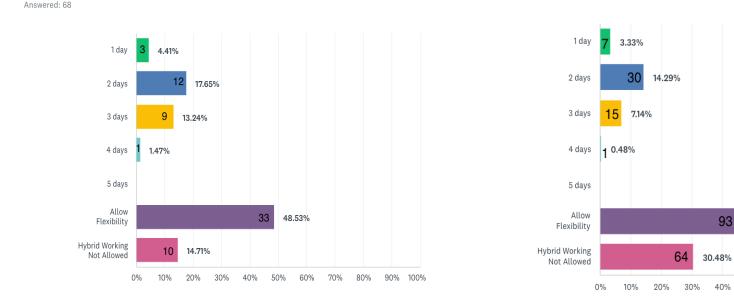
50%

60%

70%

80%

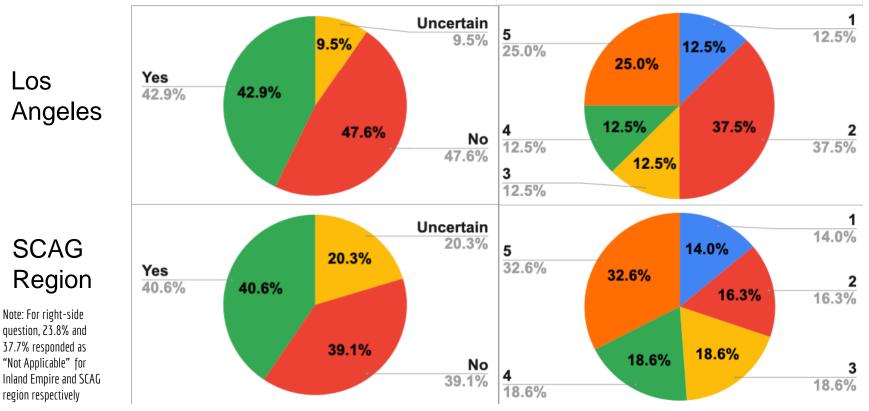
90% 100%



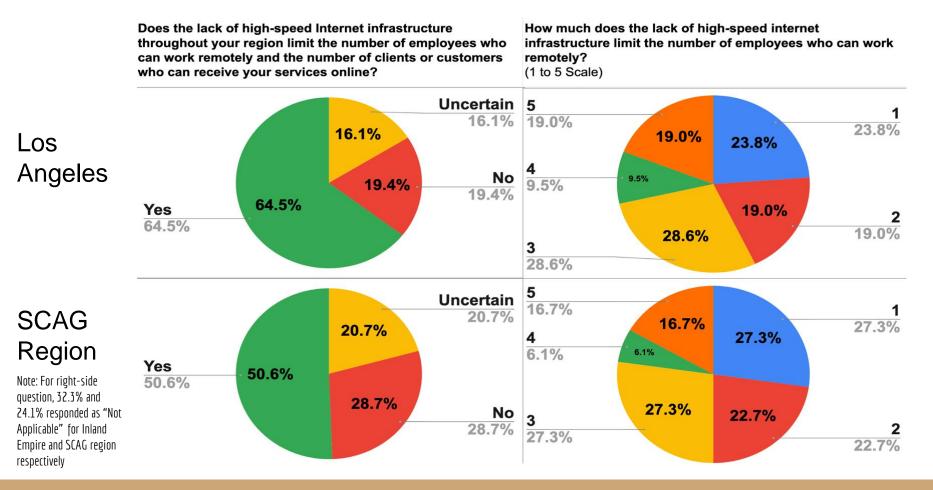
Answered: 210

Private-Sector Employer - Impact of Lack of High-Speed Internet

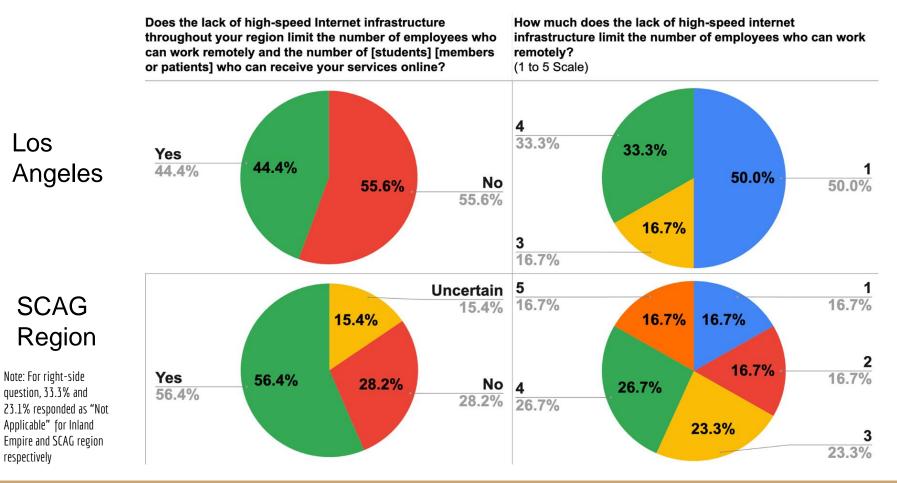
Does the lack of high-speed Internet infrastructure throughout your region limit the number of employees who can work remotely? How much does the lack of high-speed internet infrastructure limit the number of employees who can work remotely? (1 to 5 Scale)



Public Agency and Service Provider - Impact of Lack of High-Speed Internet



Education and Health Provider - Impact of Lack of High-Speed Internet

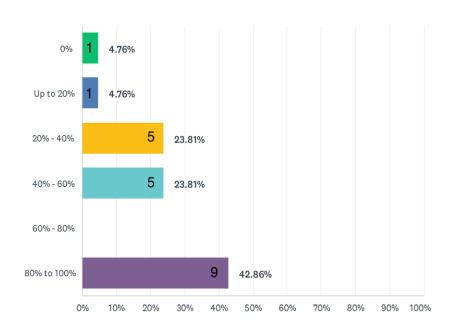


Private-Sector Employer - % Employees Could Work Remotely

What is the optimal percentage of your employees who could work remotely, taking into account all factors, including workforce productivity and employee satisfaction?

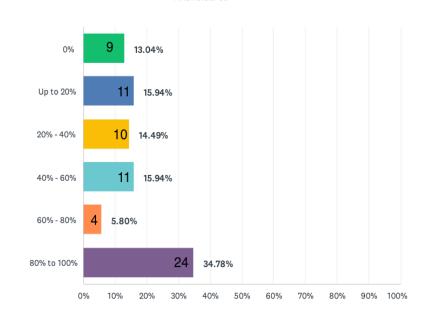
Los Angeles

Answered: 21

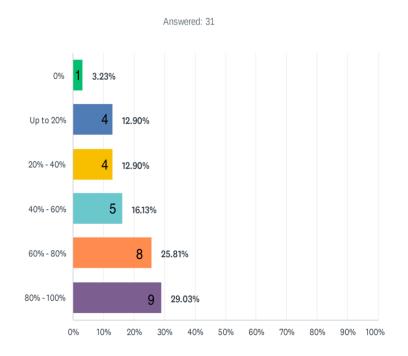


SCAG Region

Answered: 69



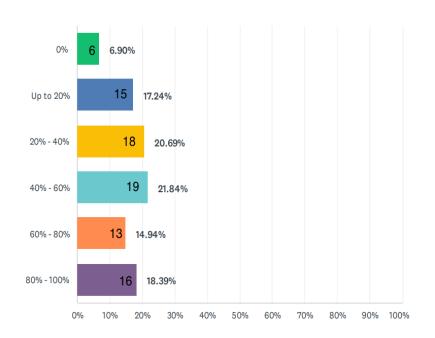
Public Agency and Service Provider - % Clients Receiving Services Online What percentage of your clients or customers receive services online at the present time?



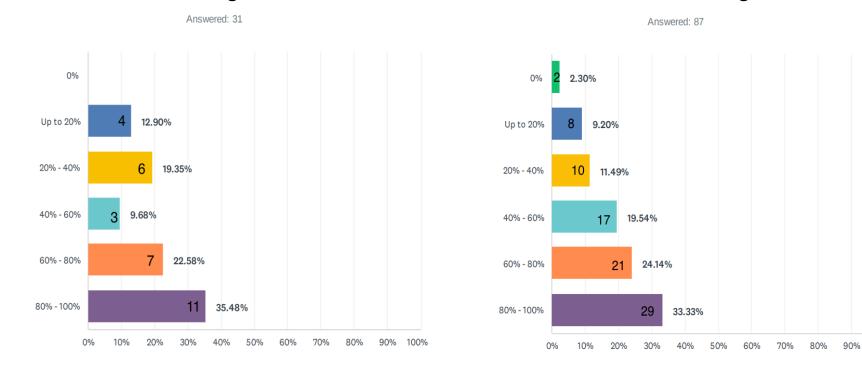
Los Angeles

SCAG Region

Answered: 87



Public Agency and Service Provider - % Clients Could Receive Services Online What is the optimal percentage of your clients or customers who could receive services online?



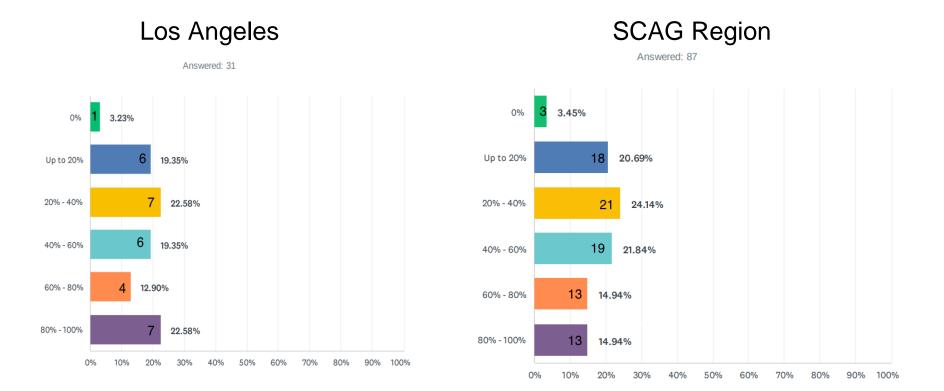
Los Angeles

SCAG Region

100%

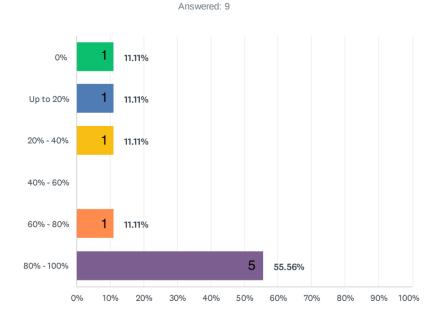
Public Agency and Service Provider – % Workers Could Work Remotely

What is the optimal percentage of your workers who could work remotely, taking into account all factors, including workforce productivity and employee satisfaction?

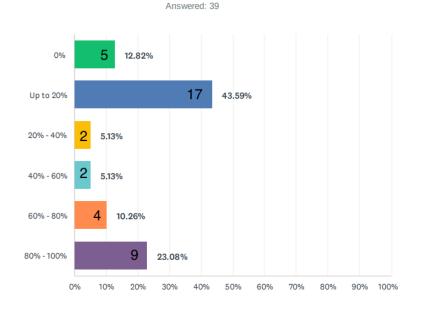


Education and Health Services - % Receiving Online Services Today

What percentage of your students attend classes or members and patients receive services online at the present time?



Los Angeles



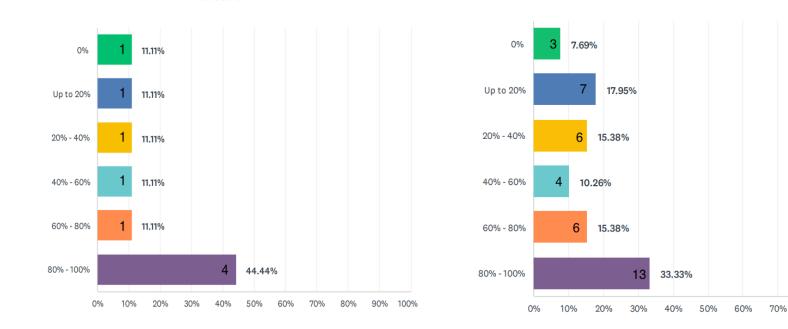
SCAG Region

Education and Health Services - % Who Could Receive Services Online

What is the optimal percentage of your students who could attend classes online or members and patients who could receive services online?

Los Angeles

Answered: 9



SCAG Region

80%

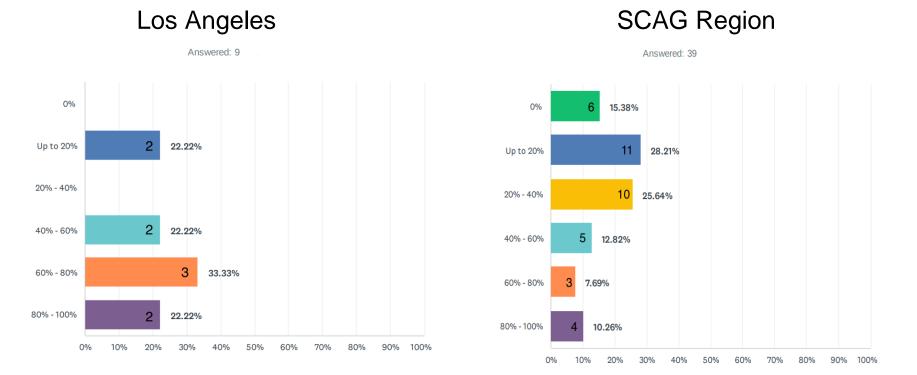
90%

100%

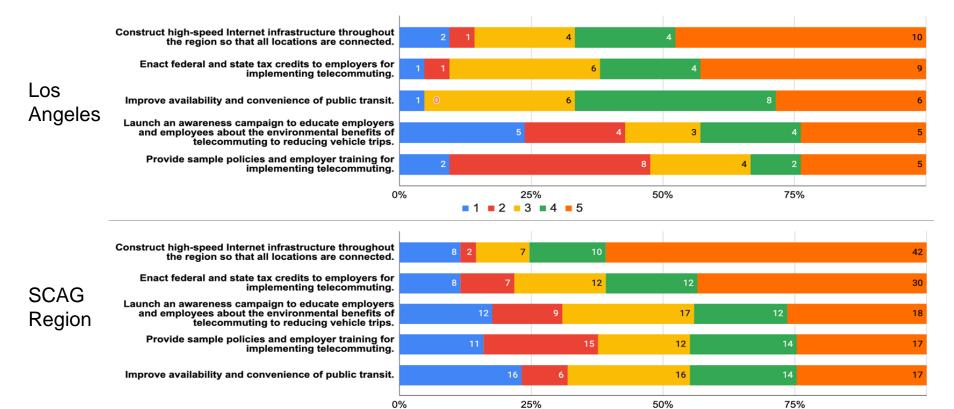
Answered: 39

Education and Health Services - % Workers Who Could Be Remote

What is the optimal percentage of your workers who could work remotely, taking into account all factors, including workforce productivity and employee satisfaction?

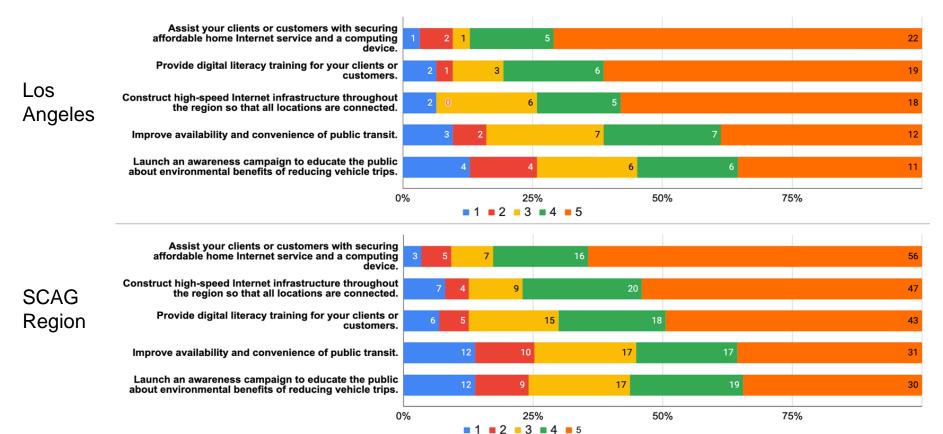


Private-Sector Employer – Strategies to Reduce Vehicle Trips How helpful would the following be to your organization in reducing vehicle trips by your employees or vehicle trips related to other aspects of your business?

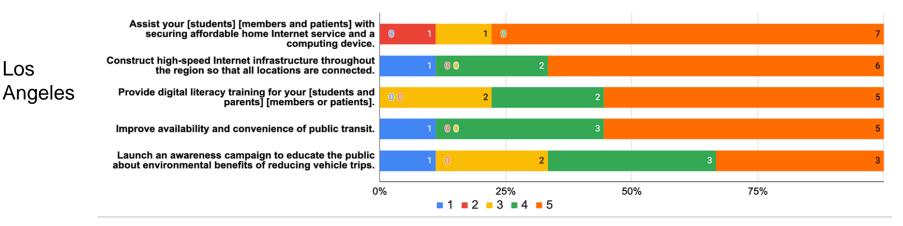


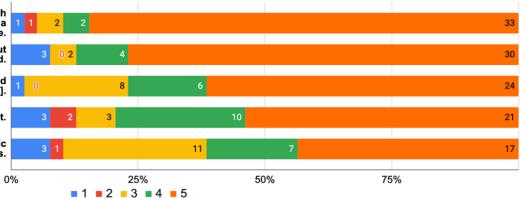
■ 1 ■ 2 ■ 3 ■ 4 ■ 5

Public Agency or Service Provider – Strategies to Reduce Vehicle Trips How helpful would the following be to your organization in reducing vehicle trips by your employees and vehicle trips by your clients or customers?



Education and Health Services – Strategies to Reduce Vehicle Trips How helpful would the following be to your organization in reducing vehicle trips by your employees and vehicle trips by your clients or customers?





Assist your [students] [members and patients] with securing affordable home Internet service and a computing device.

Construct high-speed Internet infrastructure throughout the region so that all locations are connected.

Provide digital literacy training for your [students and parents] [members or patients].

Improve availability and convenience of public transit.

Launch an awareness campaign to educate the public about environmental benefits of reducing vehicle trips.

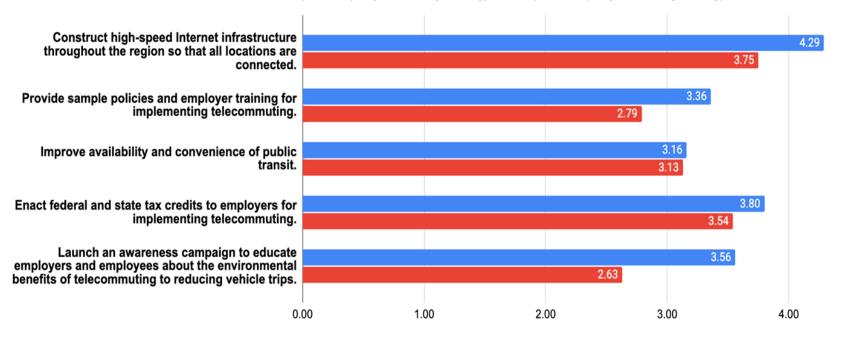
SCAG Region

Top-Ranked Strategies by Stakeholder Group to Reduce Vehicle Trips

Strategy to Reduce Vehicle Trip Generation (and Related VMT and GHG)	Stakeholder Group	Percent of Responders Rating Strategy 4 or 5
Improve availability and convenience of public transit.	Private-Sector Employer Business	67%
Assist your clients or customers with securing affordable home Internet service and a computing device.	Public Agency Non-Profit Service Provider	87%
Construct high-speed Internet infrastructure throughout the region so that all locations are connected.	Education Organization Healthcare Provider	89%
Improve availability and convenience of public transit.		

Private-Sector Employer – Strategies to Reduce Vehicle Trips

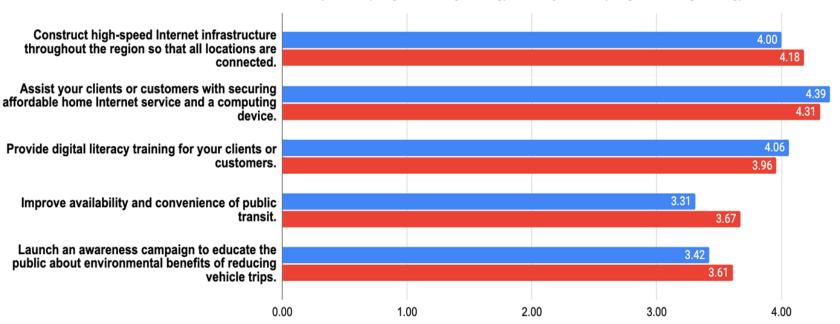
Policymakers Compared to Policy Advisors (Provides Input to Policy) - SCAG Region



Policymakers (Weighted Average Rating) Policy Advisor (Weighted Average Rating)

5.00

Public Agency or Service Provider – Strategies to Reduce Vehicle Trips Policymakers Compared to Policy Advisors (Provides Input to Policy) – SCAG Region

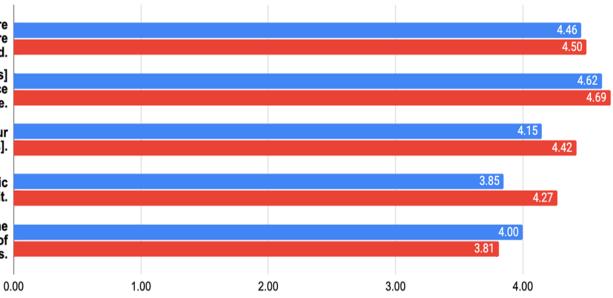


Policymakers (Weighted Average Rating) Policy Advisor (Weighted Average Rating)

5.00

Education and Health Services – Strategies to Reduce Vehicle Trips

Policymakers Compared to Policy Advisors (Provides Input to Policy) - SCAG Region



Policymakers (Weighted Average Rating) Policy Advisor (Weighted Average Rating)

Construct high-speed Internet infrastructure throughout the region so that all locations are connected.

Assist your [students] [members and patients] with securing affordable home Internet service and a computing device.

Provide digital literacy training for your [students and parents] [members or patients].

Improve availability and convenience of public transit.

Launch an awareness campaign to educate the public about environmental benefits of reducing vehicle trips.

5.00

Caltrans Sustainable Communities Grant to Southern California Association of Governments Stakeholder Survey Results

