# Caltrans Sustainable Communities Grant to Southern California Association of Governments Stakeholder Survey Results











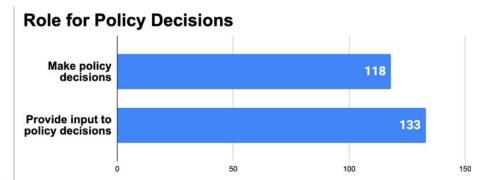


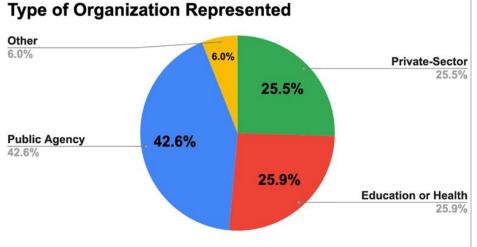


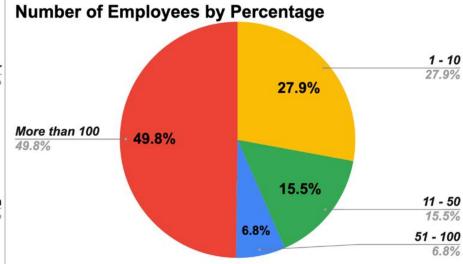
# **SCAG** Region - Overview of Stakeholders

**Total Respondents** 

251



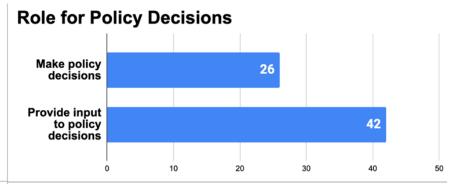


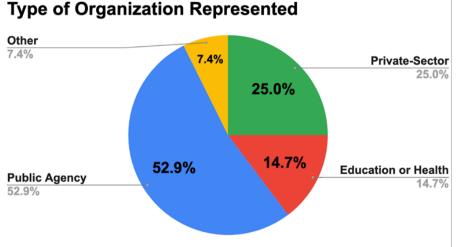


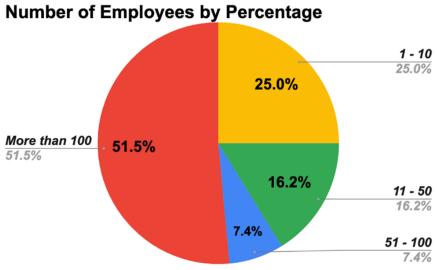
# Los Angeles - Overview of Stakeholders

**Total Respondents** 

68

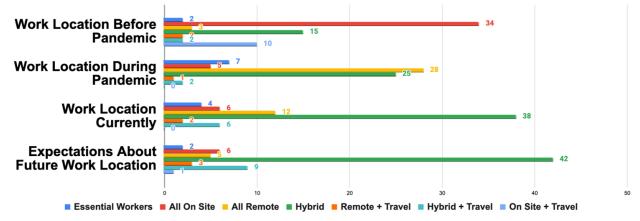


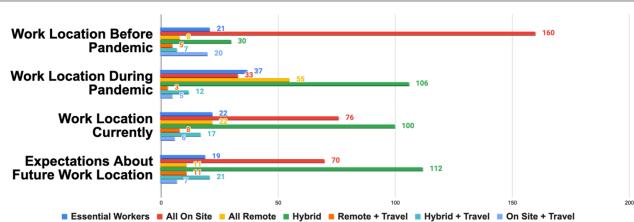




#### Work Location Preferences in Time Relative to Pandemic

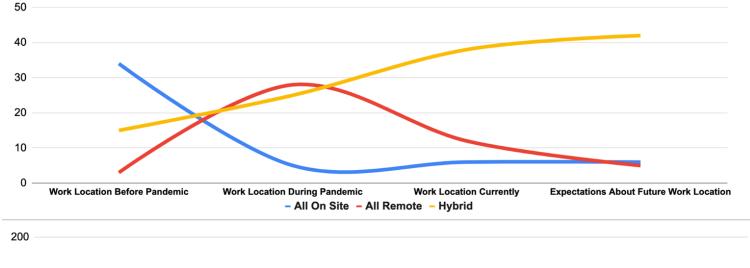


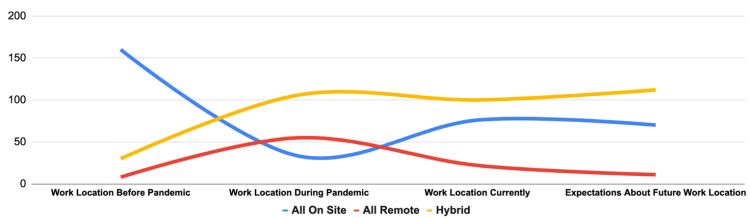




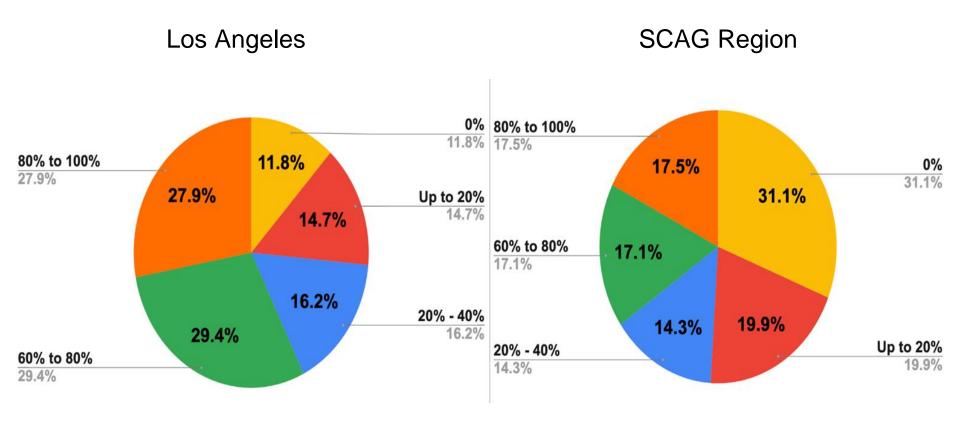
#### **Work Location Preferences Over Time - Pre-During-Post Pandemic**







#### Percentage of Employees that Work Remotely at the Present Time

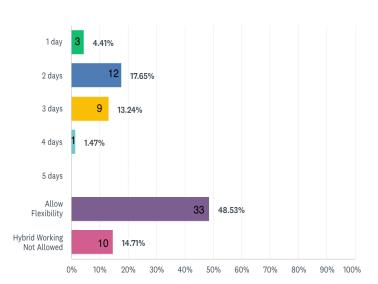


## Optimal Mix of Telecommuting Days for Employers Allowing for "Hybrid" Working Arrangement

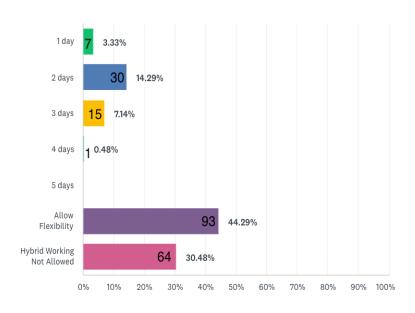
Los Angeles

**SCAG** Region

Answered: 68



Answered: 210

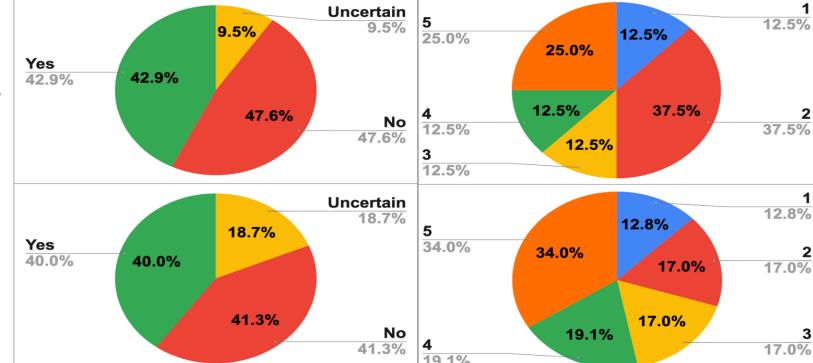


#### Private-Sector Employer - Impact of Lack of High-Speed Internet

Does the lack of high-speed Internet infrastructure throughout your region limit the number of employees who can work remotely?

How much does the lack of high-speed internet infrastructure limit the number of employees who can work remotely? (1 to 5 Scale)





SCAG Region

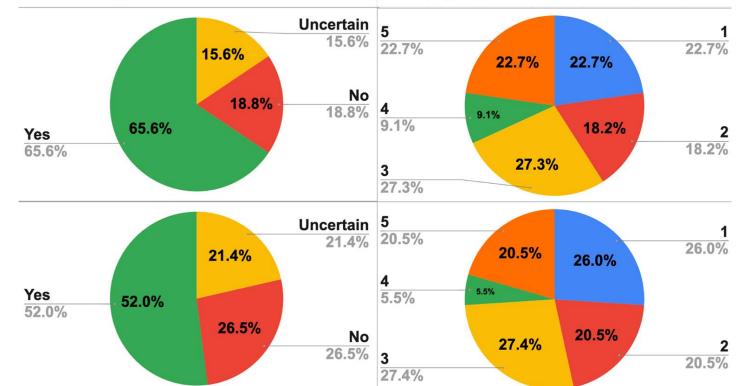
Note: For right-side question, 23.8% and 37.3% responded as "Not Applicable" for Inland Empire and SCAG region respectively

#### Public Agency and Service Provider - Impact of Lack of High-Speed Internet

Does the lack of high-speed Internet infrastructure throughout your region limit the number of employees who can work remotely and the number of clients or customers who can receive your services online?

How much does the lack of high-speed internet infrastructure limit the number of employees who can work remotely?
(1 to 5 Scale)

Los Angeles



# SCAG Region

Note: For right-side question, 33.3% and 25.5% responded as "Not Applicable" for Inland Empire and SCAG region respectively

#### **Education and Health Provider - Impact of Lack of High-Speed Internet**

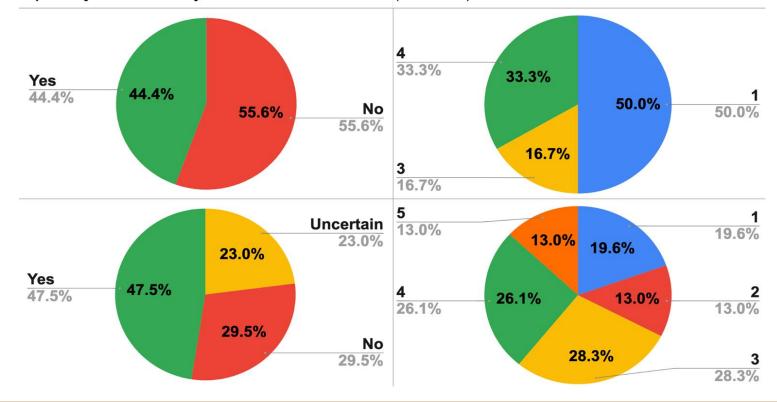
Does the lack of high-speed Internet infrastructure throughout your region limit the number of employees who can work remotely and the number of [students] [members or patients] who can receive your services online?

How much does the lack of high-speed internet infrastructure limit the number of employees who can work remotely?
(1 to 5 Scale)

Los Angeles



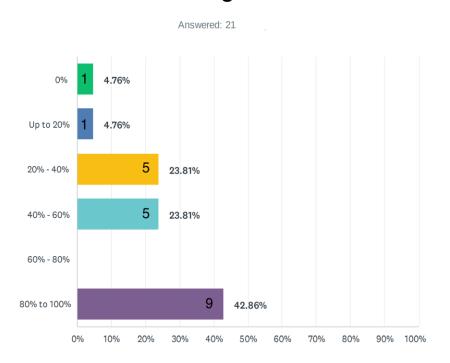
Note: For right-side question, 33.3% and 24.6% responded as "Not Applicable" for Inland Empire and SCAG region respectively

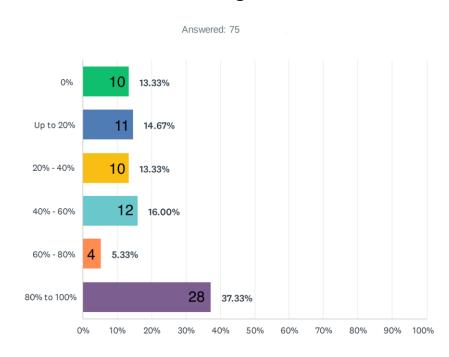


#### **Private-Sector Employer - % Employees Could Work Remotely**

What is the optimal percentage of your employees who could work remotely, taking into account all factors, including workforce productivity and employee satisfaction?

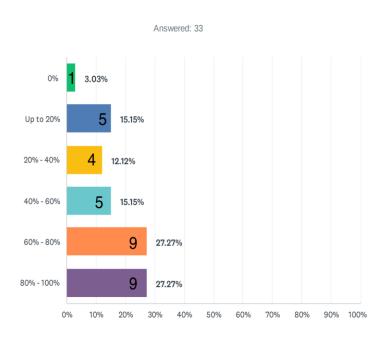
#### Los Angeles

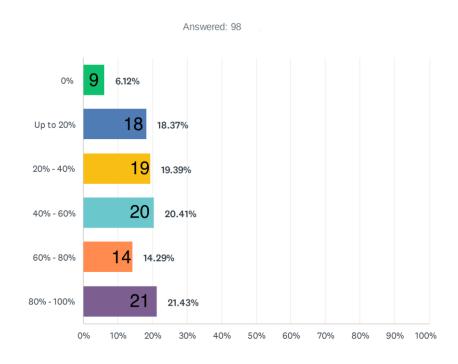




Public Agency and Service Provider - % Clients Receiving Services Online What percentage of your clients or customers receive services online at the present time?

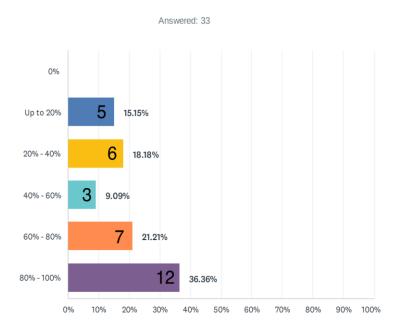
#### Los Angeles

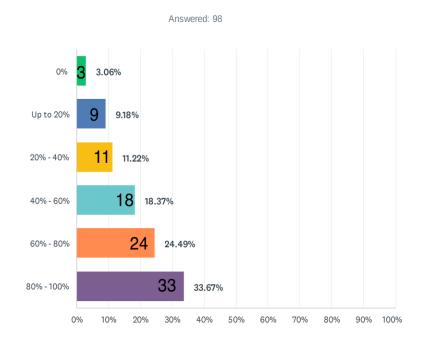




Public Agency and Service Provider - % Clients Could Receive Services Online What is the optimal percentage of your clients or customers who could receive services online?

#### Los Angeles

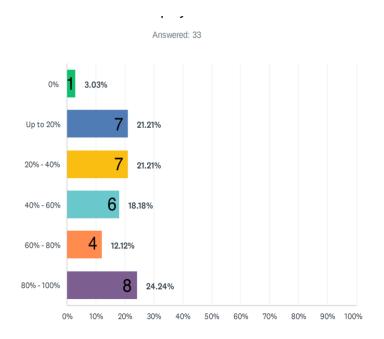


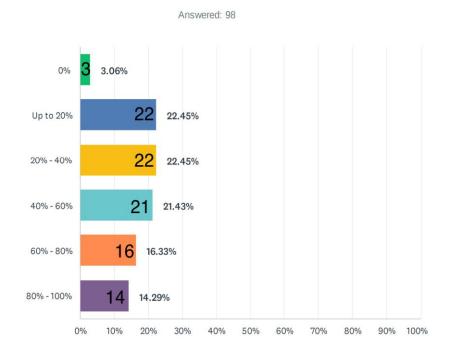


#### Public Agency and Service Provider – % Workers Could Work Remotely

What is the optimal percentage of your workers who could work remotely, taking into account all factors, including workforce productivity and employee satisfaction?



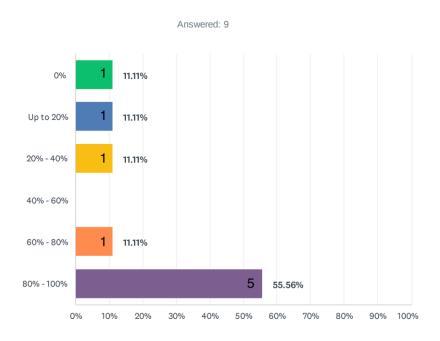


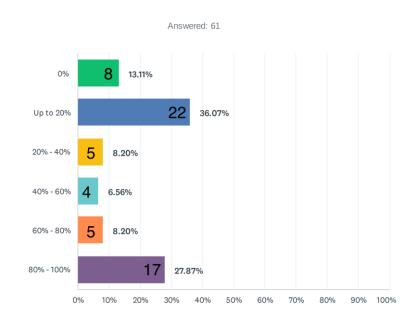


#### **Education and Health Services - % Receiving Online Services Today**

What percentage of your students attend classes or members and patients receive services online at the present time?

#### Los Angeles

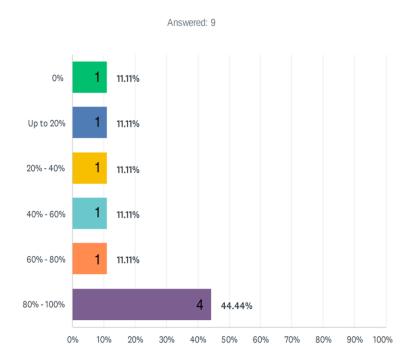


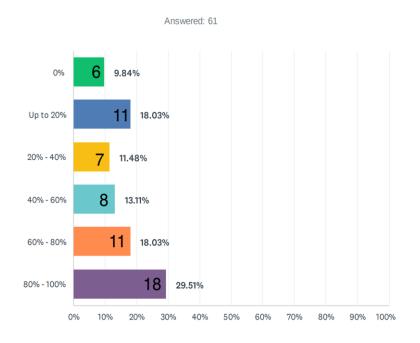


#### **Education and Health Services - % Who Could Receive Services Online**

What is the optimal percentage of your students who could attend classes online or members and patients who could receive services online?

#### Los Angeles

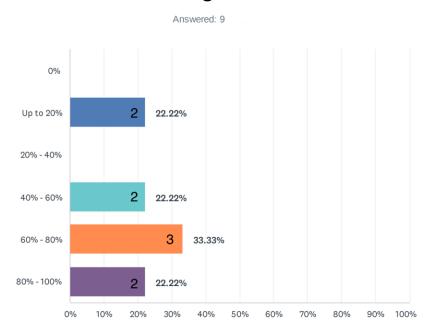


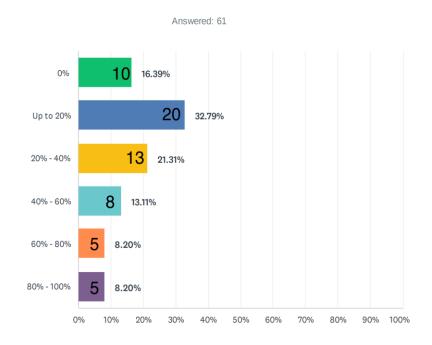


#### **Education and Health Services - % Workers Who Could Be Remote**

What is the optimal percentage of your workers who could work remotely, taking into account all factors, including workforce productivity and employee satisfaction?

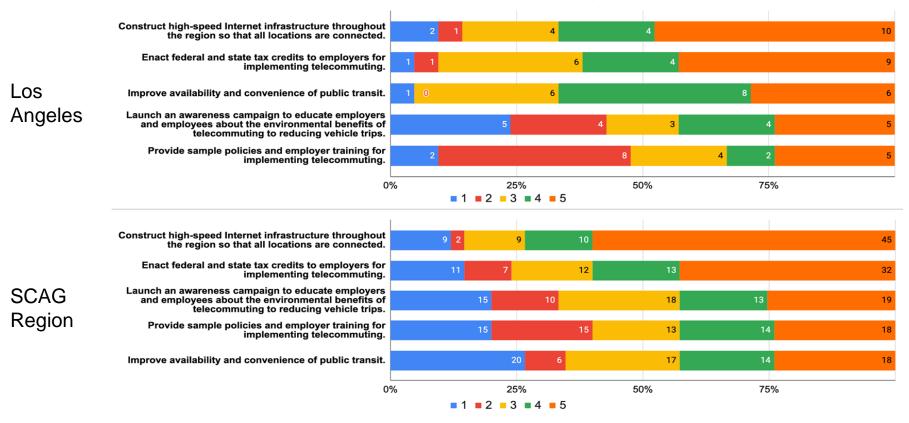






## Private-Sector Employer – Strategies to Reduce Vehicle Trips

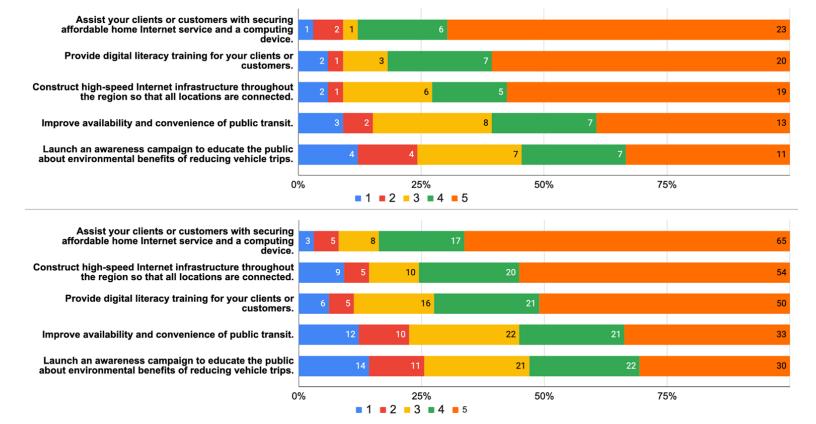
How helpful would the following be to your organization in reducing vehicle trips by your employees or vehicle trips related to other aspects of your business?



# Public Agency or Service Provider – Strategies to Reduce Vehicle Trips

How helpful would the following be to your organization in reducing vehicle trips by your employees and vehicle trips by your clients or customers?

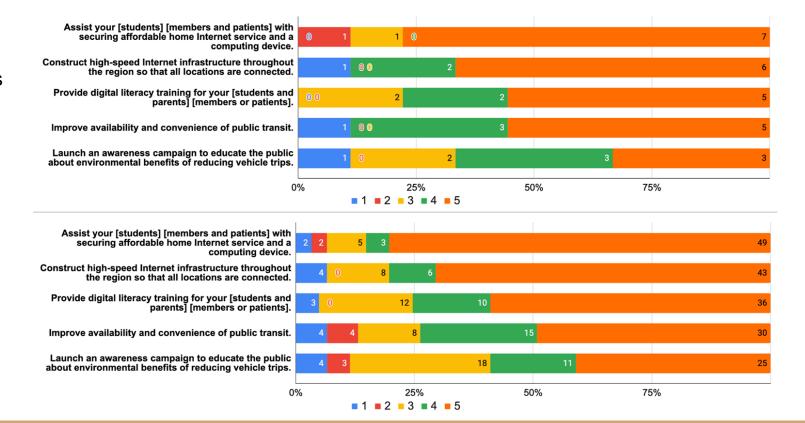




## Education and Health Services – Strategies to Reduce Vehicle Trips

How helpful would the following be to your organization in reducing vehicle trips by your employees and vehicle trips by your clients or customers?

Los Angeles

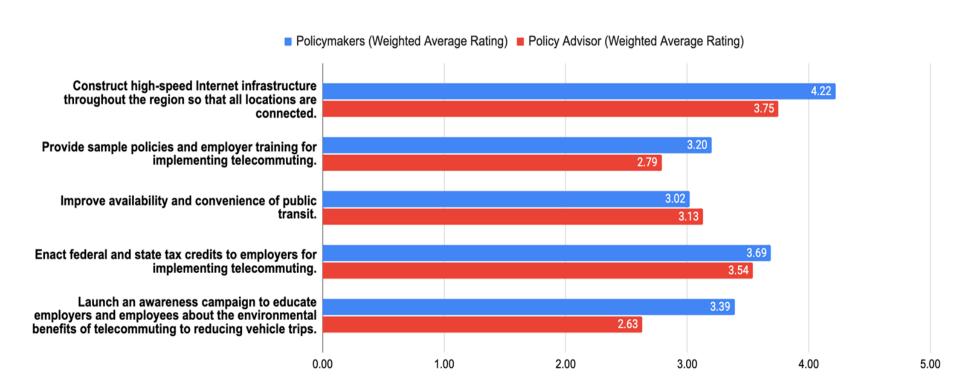


## **Top-Ranked Strategies by Stakeholder Group to Reduce Vehicle Trips**

Strategy to Reduce Vehicle Trip Generation (and Related VMT and GHG)	Stakeholder Group	Percent of Responders Rating Strategy 4 or 5
Improve availability and convenience of public transit.	Private-Sector Employer Business	67%
Assist your clients or customers with securing affordable home Internet service and a computing device.	Public Agency Non-Profit Service Provider	87%
Construct high-speed Internet infrastructure throughout the region so that all locations are connected.	Education Organization Healthcare Provider	89%
Improve availability and convenience of public transit.		

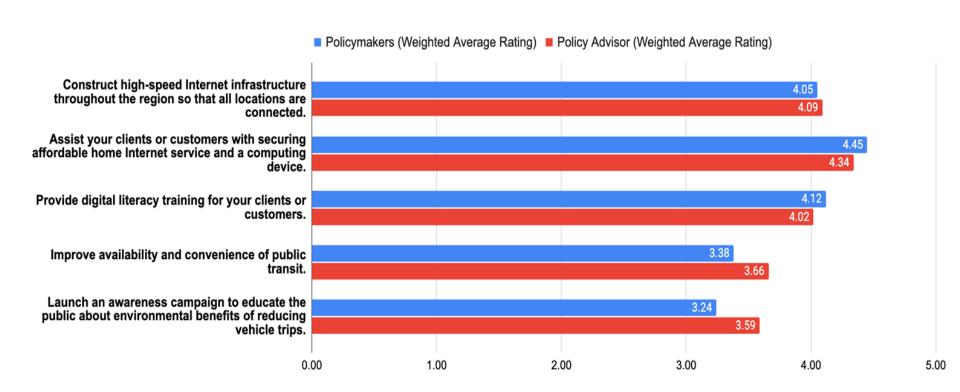
#### **Private-Sector Employer – Strategies to Reduce Vehicle Trips**

Policymakers Compared to Policy Advisors (Provides Input to Policy) - SCAG Region



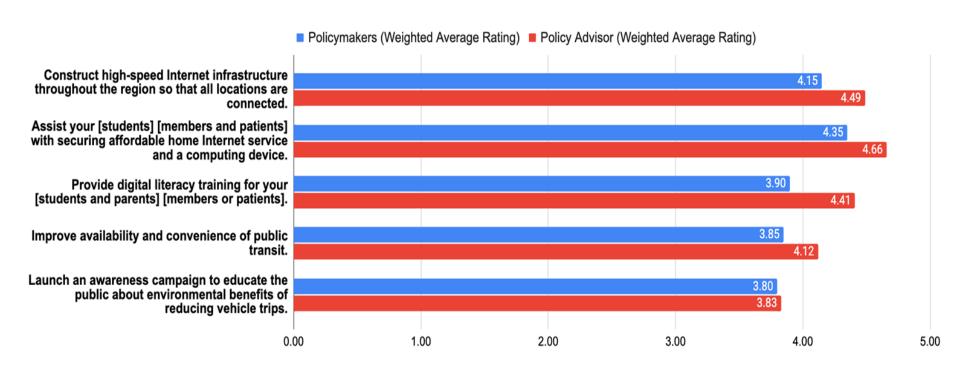
#### Public Agency or Service Provider – Strategies to Reduce Vehicle Trips

Policymakers Compared to Policy Advisors (Provides Input to Policy) – SCAG Region



#### **Education and Health Services – Strategies to Reduce Vehicle Trips**

Policymakers Compared to Policy Advisors (Provides Input to Policy) – SCAG Region



# Caltrans Sustainable Communities Grant to Southern California Association of Governments Stakeholder Survey Results













